Genetic Programming of Fuzzy Logic Production Rules.

A.N. Edmonds† Diana Burkhardt Osei Adjei Science in Finance Ltd. University of Luton University of Luton †ane@peoplebank.co.uk

Abstract

John Koza [1] demonstrated that a form of machine learning could be constructed by using the techniques of Evolutionary Computation with LISP statements. We describe here an extension to this principle using Fuzzy Logic sets and operations instead of LISP. We show that Genetic programming can be used to generate trees of fuzzy logic statements that optimise some external process, that these can be converted to natural language rules, and that these rules are easily comprehended by a lay audience. As an example we use financial traders. We demonstrate an application of these techniques to automating financial trading. We also show that even with minimal data preparation the technique produces rules with good out of sample performance on a range of different financial instruments.

Introduction

In 1965 Lotfi Zadeh [2] first published a description and analysis of Fuzzy Logic. This is a true superset of Boolean Logic and permits the description of functions and processes with a degree of vagueness or uncertainty. Since then various workers in the field have extended the concept of rule based expert systems [3] to embrace Fuzzy Logic [4][5][6].

John Holland [7] published his book on Genetic Algorithms in 1975. This described a methodology for optimisation of arbitrary functions using techniques gleaned from the processes of natural evolution. This methodology is both robust in optimising noisy and non-linear functions and powerful in that multiple solutions, where they exist, are automatically generated by the technique. In 1992 Koza [1] published his extension to Holland's work that used Genetic techniques to modify an initial randomly generated set of LISP statements. Koza used LISP because statements in this language can be easily converted to a parse-tree representation. In Koza's methodology a set of parse trees are evaluated using some external test set and performance measure, and mated to form a new set with selection of pairs at random, but with a bias towards those with the highest performance. Mating, unlike Holland's crossover technique, is performed by cutting the parent parse trees at randomly selected points and swapping the pruned subtrees to produce offspring that are copied into the next generation. It has been found that the performance of succeeding generations improves, if hesitantly, and that a wide variety of problems can be solved by this technique.

Implementation

In our implementation the parse trees contain *fuzzy operators* and *fuzzy sets*. We follow Koza's methodology but limit the combinations permitted under mating so that the trees generated could be converted back to production rules of the form:

if <Conditions> then <Crisp Classification>

where <Conditions> are:

<Conditions> And <Conditions> <Conditions> Or < Conditions> Not <Conditions> <operand> is <Fuzzy Comparative Set> <operand> <operand> is <Fuzzy Set>

Fuzzy Operators:

And is defined as the Min operation on two variables Or is defined as the Max operation on two variables Not is the inversion of a single variable (output = 1-input)

Fuzzy Sets

We have implemented fuzzy sets in two forms. The first is a threshold function of the type:

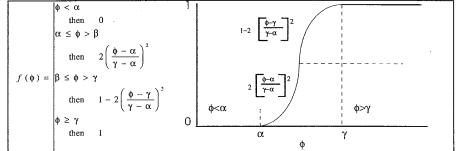


Figure 1, Threshold function

This is used to generate fuzzy sets with linguistic values such as "greater than", "less than", "much larger than", "large", "small" etc.. The two parameters a and g control the position and steepness of the threshold. The second set type has a *range* function:

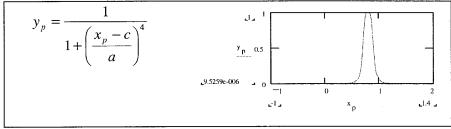


Figure 2, Range function

The two parameters a and c control the width and position of the fuzzy set respectively. The range function is used to generate fuzzy sets with linguistic values such as "close to", "fairly close to", "medium" etc..

Genetic Programming of the Fuzzy Rule Sets

The initial population

The size of the initial population may be varied in our application, but we have found that Koza's suggested size of 500 provides a good selection of genetic material without imposing excessive processing overheads. We generate rule sets using Koza's 'ramped half-and-half' method. In this, equal numbers of rules are generated for each depth between 2 and the maximum (default 5). Of these, half the trees are 'full', (i.e. all branches are full length) and the rest are 'grown' (i.e. branches may be different lengths). Our default maximum depth is 9. Inputs to a fuzzy link (*And, Or, Not*) may be other links or fuzzy sets. Inputs to fuzzy sets can only be terminals (leaf nodes). The inputs to comparative fuzzy sets must be different, so 'if A is greater than A' is illegal. However, we have not, at present, disallowed deeper forms of contradiction or tautology, e.g. 'if A is greater than B'.

We exclude the expression 'Not Not'.

Terminal nodes are selected randomly from the general pool of input values.

We normalised the data we supplied to the genetic programming system to the interval 0,1. This enabled us to limit the fuzzy set parameters to the interval -1,1

The fuzzy set functions above were recast to give two parameters that controlled the centre or transition point of the set, and the rate of transition or crispness of the set. In the initial generation the centre parameters were selected randomly with a uniform distribution. The crispness parameter was randomly chosen with a gaussian distribution centred on 0, and the result squared to give a single ended result.

Subsequent generations

Subsequent generations are produced by a roulette selection of tree pairs based upon their fitness calculated in the previous generation (see below for details of the fitness algorithm). The rules for legal sets are the same as those described above, but the maximum depth of created trees is greater (default 9).

After selecting a pair of trees, we randomly determine whether they will be passed directly to the next generation (probability 0.1) or mated together (probability 0.9). Mating is done by randomly selecting crossover points anywhere on each tree, then swapping the cut limbs. This may involve a single node or almost the entire tree. When mating produces an illegal tree, as defined above, an alternate cross point is selected. If a pair of legal trees cannot be generated, then the parent trees are transferred to the next generation unchanged. Elitism (where the best tree so far is always passed to the next generation) was employed for all the examples discussed.

Experiments

We are interested in the apparent ability of this technique to generate rules that optimise some external process that are both effective and easily understood. We have chosen the generation of financial trading rules as a test of this technique partly because of personal and corporate interest, but also because the making of money is the most widely accepted measure of effectiveness.

The process in this case to be optimised is the trading of financial instruments. We use as input the price history of the instrument of interest consisting of 500 daily samples. The samples contain the open price, High achieved during the day, low achieved, and closing price.

The other vital constituent is a simulation of trading. Financial trading is not a homogenous activity, in particular the time scale over which traders work varies dramatically. Because only daily data was initially available we chose to simulate trades with a minimum duration of 1 day. In most of the markets we looked at short trading was possible, i.e. as well as buying an instrument in the expectation of a price rise, one can also borrow an instrument in the expectation of a price drop, and thus make a profit on either direction of market movement. Instruments are traded with bid-ask spreads, this means that the selling price is higher than the buying price by some narrow margin which is a source of profit to the dealer, and there can be commission charges. We simulated each of these attributes of trading and had our simulation checked by a suitably qualified external organisation.

The inputs to the rules were constructed by moving a time window over the historical data, the rules were evaluated with the input data and a trading decision for each day was generated. The trading decisions were to buy, or not to buy. not buying was interpreted as a command to go short, or to borrow a quantity of the instrument. We settled on an output above 0.5 representing a buy decision. In our simulation we kept the capital employed at a nominal \$1 million, profits were accumulated but not committed. The data window was swept across the historical data and a trading history generated along with a total final profit or loss figure.

The pool of input values used for input to the rules was created from the sampled time series using a time window. If we were determining the rules trading advice for day n, and had for example set a window size of 3, the pool from which inputs were initially randomly extracted would consist of $Close_{n-1}, Close_{n-2}, Close_{n-3}, Open_{n-1}, Open_{n-2}, etc.$ In previous work [8],[9], we have made much of the importance of window size in non-linear time series prediction; here we select only the maximum size of the window and let natural selection decide on embedding parameters. In the work described here a window size of 20 was used

Fitness Algorithm

The profit earned by a trading rule was calculated as described above, and a running total profit/loss series was generated. Various measures derived from this series have been tried out as fitness algorithm, our current favourite is a mixture of final profit and linearity of the equity curve. It has also proved helpful to pre-test the initial generation for profitability, and discard and replace non-profit making rules until the entire generation is profitable.

Results

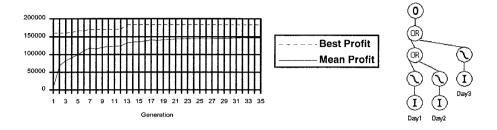
In Sample Performance

Initial training runs on foreign exchange data produced results rapidly as can be seen in Figure 3 which shows that the best profit evolved after 12 generations.

The best result found in our initial trials, however, was: *IF Day2 is small OR Day3 is small OR Day4 is small then buy DM*, which yielded a profit of 18%. This is simply a summary of the simple rule 'buy low, sell high'. Whilst it was encouraging to find that the system spotted the obvious, this is clearly not useful information since the system clearly took advantage of the normalisation to which the data was subjected before use. In taking advantage of the normalisation, the system made use of data not available to the trader. Trading rules which

make use of level information will not generalise well to subsequent years in financial trading. We can obtain rules that generalise better by making use of the relationships between input values. We found that comparative sets were driven out of the population by absolute sets as training continued.

We overcame this by only allowing comparative sets. This yielded the results shown in Figure 4. Note that the profit returned by this algorithm is 62%.





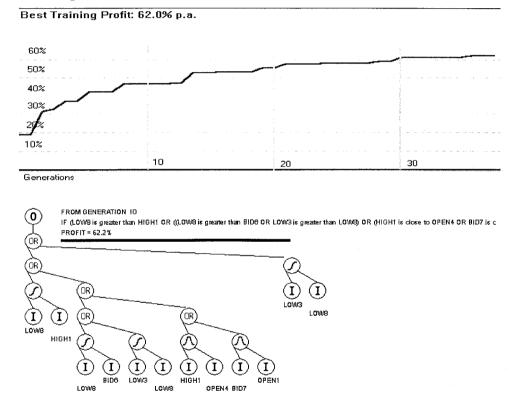


Figure 4, Training run and best rule with comparative sets only

Evolutionary anomalies

We observed an occasional tendency for the population to evolve towards a non-productive special case. For example, a population produced with the same initial conditions as the example above (Figure 4) evolved into a population containing only Or links and only *Range* sets To prevent this, we added mutation to the parse trees. All nodes were given a probability of 0.005 of mutation. If selected for mutation, the following transformation would be performed on the node:

If an operator: $And \Rightarrow Or$,

 $Or \Rightarrow And$,

Not \Rightarrow Not. If a set: either a) threshold \Rightarrow range, range \Rightarrow threshold, or b) a new pair of parameters is randomly chosen, or c) the input terminals are exchanged. with equal probability of each.

This made little difference to the general performance of the algorithm, but the anomalous evolution described above has not recurred.

Effects of Population Size

We tried training with both very large and very small populations, to determine the trade-off between training times and growth in fitness. The time for one generation is approximately proportional to the size of population, although smaller populations seem to generate larger mean tree sizes. The results are plotted in Figure 5.

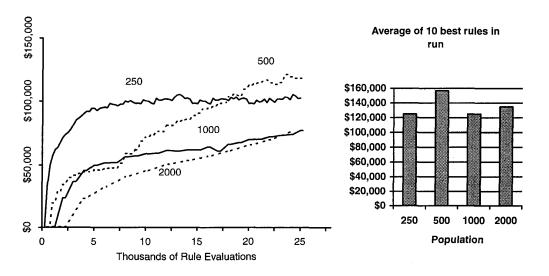


Figure 5, Mean profit growth and best profit for different population sizes

Out of Sample Performance

In order to find out if this technique produced rules that generalised well with out-of sample data we tried 5 different daily time series of over 500 days, and left the last 30 trading days out of the training set as an out of sample test. It is our practice to store the best 10 rules, in terms of in-sample performance, of any particular training run as they are generated. The figures below are the average in-sample and out of sample scores of those ten rules annualised so as to make comparison possible.

Average in sample Annualised profit %	Average out of sample Annualised profit %
61.35	11.58
61.57	7.67
73.75	13.11
81.93	3.00
39.58	13.73
	Annualised profit % 61.35 61.57 73.75 81.93

The system was retrained for each series. The random number generator we use is seeded with the time on first use in a training session. Each run therefore contains different sets of random numbers. [10] Is a good overview of the non-stationary and non-linear nature of financial time series that make them such a stern task for this technique.

Conclusion

We have shown that the combination of Genetic Programming and a Fuzzy Logic Inference engine produces a powerful methodology for the generation of Fuzzy production rules that are both effective and intelligible. We have provided a simple example of the use of this methodology drawn from the world of financial trading that generates trading signals that are profitable both in and out of sample .

Acknowledgements

Our thanks to David Vanrenen and Reuters Ltd for funding and provision of data and resources, and Walton Asset Management Ltd for the verification of our trading simulation and checking of results.

References

[1] Koza, John R., Genetic Programming: on the programming of computers by means of natural selection, MIT Press, 1992.

[2] Zadeh, L..A.. Fuzzy Sets. Information and Control 8:338:353 1965.

[3] Feigenbaum, E. An Informal Processing Theory of Verbal Learning, Santa Monica, California, The Rand Corp 1959.

[4] Takagi & Sugeno, Derivation of fuzzy control rules from human operator's control actions. Proc. of the IFAC Symposium on Fuzzy Information, Knowledge Representation and Decision Analysis, 55-60 July 1983
[5] Tsukamoto Y. An approach to fuzzy reasoning method. In Mada M. Gupta, Rammohan K. Ragade & Ronald R. Yager, Editors, Advances in Fuzzy Set Theory and Applications, 137-149 North-Holland, Amsterdam 1979

[6] C.-C. Lee *Fuzzy Logic in Control Systems*: Fuzzy Logic Controller IEEE transactions on Systems, Man & Cybernetics. 20(2):419-435,1990

[7] Holland, John H. Adaptation in Natural and Artificial Systems. Ann Arbor: The University of Michigan Press. 1975.

[8] Edmonds, A.N. *Multivariate prediction of financial time series using recent developments in chaos theory*. Proceedings of the 1st International Workshop on Neural Networks in the Capital Markets. London Business School, Nov. 1993.

[9]Edmonds A.N., Burkhardt D. & Adjei O. Simultaneous Prediction of Multiple Financial Time Series using Supervised Learning and Chaos Theory. Proceedings of the IEEE World Congress on Computational Intelligence, ICNN section, Orlando June 1994

[10] Alfredo Medio, Chaotic Dynamics - Theory and Applications to Economics, Cambridge University Press 1992