Evaluating the low quality measurements in Lighting Control Systems

Jose R. Villar, Enrique de la Cal, Javier Sedano, and Marco García

Abstract In real world processes in the industry or in business, where the elements involved generate data full of noise and biases, improving the energy efficiency represents one of the main challenges. In other fields as lighting control systems, the emergence of new technologies, such as the Ambient Intelligence, also degrades the quality data introducing linguistic values. In this contribution we propose the use of the novel genetic fuzzy system approach to obtain classifiers and models able to manage low quality data to improve the energy efficiency. The problem is introduced through the experimentation to figure out how significant the improvement of managing the low quality data can be.

1 Introduction

In general, multi-agent architecture and the distribution among the intelligent devices of the control and the optimisation of the decisions may improve the energy efficiency [16], which represents a big challenge in different engineering fields as efficient design and operation [9], modeling and simulation [3], etc.

Jose R. Villar

University of Oviedo, Campus de Viesques s/n 33204 Gijón (SPAIN) e-mail: villar-jose@uniovi.es

Enrique de la Cal

University of Oviedo, Campus de Viesques s/n 33204 Gijón (SPAIN) e-mail: delacal@uniovi.es

Javier Sedano

University of Oviedo, Avda. Cantabria s/n 09006 Burgos (SPAIN) e-mail: jsedano@ubu.es

Marco García

University of Oviedo, Campus de Viesques s/n 33204 Gijón (SPAIN) e-mail: marco@uniovi es

In what follows, the field of lighting control systems will be analysed for the sake of simplicity, although the main conclusions can be extended to any other area.

The lighting control systems have been studied in depth: the simulation issues [3], sensor processing and data improvement [4], the effect of daylight in the energy efficiency [7], among others. Moreover, the improvement in the energy efficiency and its measurement have been analysed in [7, 9].

In a lighting control system (see Fig. 1), the lighting system controller is the software responsible for co-ordinating the different islands and for integrating the information from the Building Management Systems (BMS). In each island, a controller establishes the operation conditions of all the controlled ballasts according to the sensor measurements and the operation conditions given by the lighting system controller.

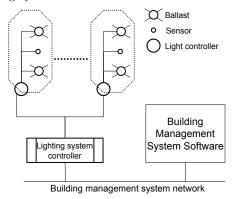


Fig. 1 The schema of a lighting control system. Each island includes a closed loop controller with the controlled gears, the luminosity sensors, and the presence sensors. The lighting system controller is the responsible for co-ordinating the islands.

Nevertheless, the meta-information in the data gathered from processes is rarely used, and it is mainly related to non-stochastic noise. This meta-information related with the low quality data can also be due to the precision of the sensors and to the emergence of new technologies such as Ambient Intelligence and the user profiles. In our opinion, the use of Genetic Fuzzy Systems (GFS) could improve the issues related with energy sharing and efficiency in distributed systems. We propose using the GFS able to deal with the meta-information to achieve better energy efficiency results.

In this research we show how the uncertainty in real world problems can be observed, specifically, in lighting systems. We propose the use of a novel method for learning GFS with low quality data for improving the energy efficiency in distributed systems taking advantage of the meta-data due to low quality data. The remainder of this manuscript is as follows. Firstly, the uncertainties in real world problems will be shown using the simulation of lighting control systems. Then, a short review of the literature concerned

with considering the low quality data in modeling and in designing indexes is shown. Finally, some conclusions in how to manage such low quality data are presented.

2 Low quality data in lighting systems and the energy efficiency

Lighting control systems aim to set the electric power consumption for the ballast in the installation so the luminance complies with the regulations. In such systems, the luminance is measured through light sensors. Variables as the presence of inhabitants are also used in lighting control systems. Even though there are more variables, the relevance of the former is higher as it is used as the feedback in the lighting control loop. Nevertheless, the output of such sensors is highly dependant of the sunlight, the magnitude varies from one sensor to other, the repeatability is a compromise, etc. Consequently, the output of the sensors is usually filtered and then used as the feedback of the control loop, always as a crisp value.

Simulation of lighting systems has been widely studied, mainly to improve the energy efficiency [3, 7]. A lighting system simulation needs to simulate the light measured in a room when a total electric power is applied for lighting. A simulation will use models to estimate the response of the light sensors. The main objective in simulation is to set and tune PID controllers for light control systems. As before, light sensors measurements are considered crisp values, and so are the inputs and the outputs of the light sensor models. To our knowledge, no model has been obtained including the meta-information due to low quality data and, thus, the effect of the daylight and other variables are introduced artificially -i.e., by considering such information within the input data set.

Let us consider one simple case. Let us suppose the simulation of the lighting system shown in Fig. 2, where there is a simple room with one light sensor installed and the light gears accomplishing the regulations. Where to fix the light sensor is of great significance as the shorter the distance from the light sensor to the windows the higher the daylight influence in the light measurements. On the other hand, the daylight should be estimated from the inner light sensors when no daylight sensors are available. Let us suppose the light sensor installed next to the window, with the light sensor being a LDR (light dependant resistor). Let us also consider a lighting control system that allows regulations on the electric power for lighting, so it is possible to introduce several steps, say 0%, 33%, 66% and 100% of the total power installed. Finally, there was a blind that can be opened or closed. In this scenario, several experiments were carried out. In all of them, the controlled variable was the percentage of electric power for lighting and the output from the light sensor (as a voltage value) was sampled.

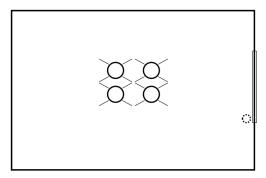


Fig. 2 The lighting system to simulate. Different places for the light sensor are proposed. The light measured will differ from one case to another.

The first experiment was the step response increasing and decreasing the controlled variable with the blind closed, measuring the light sensor output. This experiment was carried twice for each sensor, and repeated for five different sensors. In Fig. 3 the results are presented. As can be seen, the measurements are highly dependant of the sensor itself, but also the hysteresis behaviour can be perceived. In all the figures normalised values are presented for the sake of clearness.

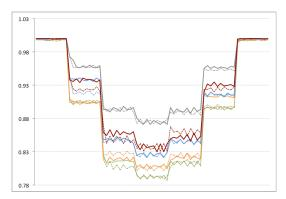


Fig. 3 The normalised output of the different light sensors.

Anyway, this is a measure linear with the resistance of the LDR, but what about the luminance? To calculate the luminance $R = C_0 \cdot L^{-\gamma}$ applies, where R is the measured resistance, C_0 and γ are constants for each LDR. LDR's are characterised with a range of possible values of resistance for a luminance of 10 lux (R_{10}) . In case of the ones used in the experiments, R_{10} varies from $[8,20]k\Omega$ and γ is 0.85, typically. Thus, given a sensor, a

minimum and a maximum of the luminance can be obtained if a resistance value is measure (see Fig. 4. A measurement of resistance corresponds with an interval of luminance. I.e., if r=0.6 induces a luminance in the range $[\sim 0.04, \sim 0.15]\%$, where the hysteresis does not allow to establish the exact values of luminance. And for the up/down step responses there is a wide margin of possible values of the luminance as shown in Fig. 5.

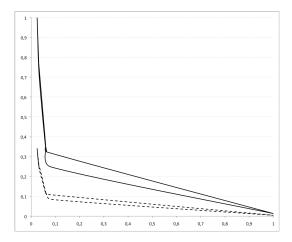


Fig. 4 The resistance against the luminance for the minimum and maximum bounds, both variables in percentage of their maximum value.

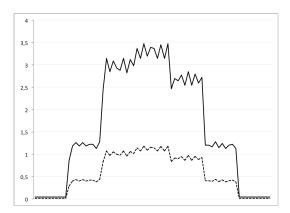


Fig. 5 The minimum and maximum values of luminance for the step responses.

The second experiment includes the opening of the blind. Three positions were considered: totally closed, half open and totally open. With the same characteristics as in the first experiment, the step responses for the up/down sequence for one of the sensors is shown in Fig. 6 and Fig. 7.

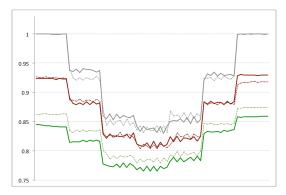


Fig. 6 The normalised output of the light sensors for different blind positions.

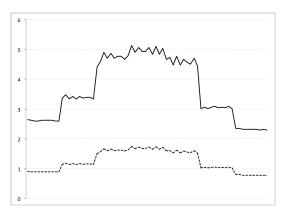


Fig. 7 The minimum and maximum values of luminance for the step responses when the blind is totally open for a stormy weather day.

3 Issues in low quality data management

The need for algorithms able to face low quality data is a well-known fact in the literature. Several studies have presented the decrease in the performance of crisp algorithms as uncertainty in data increases [5]. On the other hand, [10] analyses the complexity nature of the data sets in order to choose the better Fuzzy Rule Based System. Several measures are proposed to deal with the complexity of the data sets and the Ishibuchi fuzzy hybrid genetic machine learning method is used to test the validity of the measures. This research also concludes in the need to extend the proposed measures to deal with low quality data. With low quality data we refer to the data sampled in presence of non-stochastic noise or obtained with imprecise sensors. It is worth noting that all the sensors and industrial instrumentation can be regarded as low quality data. In our opinion, one of the most successful researches in soft computing dealing with low quality data is detailed in [2, 12]. In these works the

mathematical basis for designing vague data awareness genetic fuzzy systems -both classifiers and models- is shown. The low quality data are assumed as fuzzy data, where each α -cut represents an interval value for each data.

Finally, it is worth pointing out that the fitness functions to train classifiers and models are also fuzzy valued functions when faced with low quality data. Hence the learning algorithms should be adapted to such fitness functions [14]. The guidelines for learning regression models based on low quality data is detailed in [13]. As it has been shown in previous Section, there is an evidence that light controllers can not be optimum, thus the energy efficiency in lighting control systems can be improved if such low quality data is considered. Specifically, the use of the methodology using classical control theory proposed by different authors as [3] may not be the best choose. In our opinion, the use of GFS able to manage low quality data in obtaining models for simulation of lighting systems would help in the integration of the meta-information. The use of GFS allows determining behaviour laws and interpretability of the phenomena. Moreover, if low quality data is included in obtaining the models of the sensors the controllers would be robust to such variability.

4 Conclusions

Improving the energy efficiency represents a challenge in the real world applications, especially distributed systems within building management systems. Meta-information as low quality data is included in all the data gathered from such processes. Meta-information refers to the information that is present in a process but rarely considered such as the data non-stochastic noise or the sensor precision and calibration, but also the ambiguity in the linguistic and crisp data. In this work it is proposed the use of the extended GFS to manage the low quality data in the energy efficiency improvement. To illustrate the idea, the uncertainty in the luminance measurements from light sensors is analysed. We expect that fuzzy data awareness GFS will outperform the modelling and simulation process, so better controllers can be obtained.

Acknowledgements This research work is been funded by Gonzalez Soriano, S.A. by means of the the CN-08-028-IE07-60 FICYT research project and by Spanish M. of Science and Technology, under the grant TIN2008-06681-C06-04.

References

 Bernal-Agustín, J. L. and Dufo-López, R.: Techno-economical optimization of the production of hydrogen from PV-Wind systems connected to the electrical grid. Renewable Energy 35(4), 747–758 (2010)

 Couso, I. and Sánchez, L.: Higher order models for fuzzy random variables. Fuzzy Sets and Systems 159, 237–258 (2008)

- de Keyser, R. and Ionescu, C.: Modelling and simulation of a lighting control system.
 Simulation Modelling Practice and Theory (2009) DOI: 10.1016/j.simpat.2009.10.003
- Doulos, L., Tsangrassoulis, A. and Topalis, F. V.: The role of spectral response of photosensors in daylight responsive systems. Energy and Buildings 40(4), 588–599 (2008)
- Folleco, A. A., Khoshgoftaar, T. M., Van Hulse, J. and Napolitano, A.: Identifying Learners Robust to Low Quality Data. Informatica 33, 245–259 (2009)
- Gligor, A., Grif, H. and Oltean, S.: Considerations on an Intelligent Buildings Management System for an Optimized Energy Consumption. Proceedings of the IEEE Conference on Automation, Quality and Testing, Robotics (2006)
- Hviid, C. A., Nielsen, T. R. and Svendsen, S.: Simple tool to evaluate the impact of daylight on building energy consumption. Solar Energy (2009) DOI: 10.1016/j.solener.2008.03.001
- 8. Houwing, M., Ajah, A. N., Heijnen, P. W., Bouwmans, I. and Herder, P. M.: Uncertainties in the design and operation of distributed energy resources: The case of micro-CHP systems. Energy **33(10)**, 1518–1536 (2008)
- 9. Li, D. H. W., Cheung, K. L., Wong, S. L. and Lam, T. N. T.: An analysis of energy-efficient light fittings and lighting controls. Applied Energy 87(2), 558–567 (2010)
- Luengo, J. and Herrera, F.: Domains of competence of fuzzy rule based classification systems with data complexity measures: A case of study using a fuzzy hybrid genetic based machine learning method. Fuzzy Sets and Systems 161, 3–19 (2010)
- Qiao, B., Liu, K. and Guy, C.: A Multi-Agent System for Building Control. IAT '06: Proceedings of the IEEE/WIC/ACM international conference on Intelligent Agent Technology, IEEE Computer Society 653–659 (2006)
- 12. Sánchez, L. and Couso, I.: Advocating the Use of Imprecisely Observed Data in Genetic Fuzzy Systems. IEEE Transactions on Fuzzy Systems 15(4), 551–562 (2007)
- Sánchez, L. and Otero, J.: Learning Fuzzy Linguistic Models from Low Quality Data by Genetic Algorithms. In Proceedings of the IEEE Internacional Conference on Fuzzy Systems FUZZ-IEEE 2007 (2007)
- Sánchez, L., Couso, I. and Casillas, J.: Genetic Learning of Fuzzy Rules based on Low Quality Data. Fuzzy Sets and Systems (2009)
- Villar, J.R., Pérez, R., de la Cal, E. and Sedano, J.: Efficiency in Electrical Heating Systems: An MAS real World Application. Lecture Notes in Computer Science, Proceedings of the 7th International Conference on Practical Applications of Agents and Multi-Agent Systems (PAAMS 2009) 55, 460–469 (2009)
- Villar, J. R., de la Cal, E., Sedano, J.: A fuzzy logic based efficient energy saving approach for domestic heating systems. Integrated Computer-Aided Engineering 16(2), 151–164 (2007)